

THE STATE OF THE INFLUENCERS

CHINA 2023

The Present and Future:

An overview of China's influencer marketing industry featuring insights from brands, agencies, KOLs, KOCs and more

Foreword

Influencer marketing has long been a crucial tool for product promotion and facilitating sales conversions, so brands are increasingly focusing on KOLCs to promote their products on social media. At the same time, we are seeing a trend of convergence and integration among social media platforms in China. combined with a decentralisation of e-commerce platforms as social commerce aradually solidifies its presence in the marketplace.

There are several key factors that are important for brands engaging in influencer marketing in China. These include selecting the right influencers to partner with, developing effective and engaging content and using data and analytics to track and optimise campaign performance. Additionally, it is important for brands to be aware of and comply with industry regulations and guidelines, and to have a thorough understanding of the cultural and social context in which they are operating.

As costs continue to rise, it is more important than ever that brands find reliable, transparent ways to measure the impact of their influencer marketing investments. In particular, it is vital that brand marketing teams have a trusted platform at their disposal that enables them to visualise in real-time which strategies are working and which need modification to maximise return on investment (ROI).

Furthermore. informed. data-driven influencer allocation of marketing budgets is crucial to maintaining cost effective operations and effective brand building operations in China's vast market. As platforms develop and debut new proprietary promotion mechanisms, conversion models and content formats. brands are also trying to expand beyond current marketing patterns and reach new audiences by partnering with cross-industry multi-category and influencers.

2022 has been a challenging year for brands. In this complex and changing environment marked by anaemic economic cycles, fragmented consumer attention, increasing industry regulation and tighter budgets, how can brands maximise the impact of their KOL marketing campaigns at scale?

In this comprehensive report, we present the results of surveys conducted with 951 influencers across the KOL and KOC tiers. and 103 brands and agencies. These surveys were conducted from 19 October to 21 November 2022. Respondents were asked to evaluate changes in their influencer marketing practices from October 2021 to September 2022. All respondents were based in mainland China. This report highlights key findings from the surveys, and some statistics may be presented across multiple pages and include multiple-choice responses, which may not add up to 100% in all cases.

TABLE OF CONTENTS

04 Introduction

06 Insights From Brands

Pain points, strategies and reflections from brands managing China influencer campaigns

17 Insights From Agencies

The year in influencer marketing from the agency perspective

23 Insights From Influencers

A view of China's influencer marketing industry from the influencers themselves

28 Market Observations & Best Practices

Creating measurable, impactful KOL and KOC campaigns with proven solutions from PJdaren

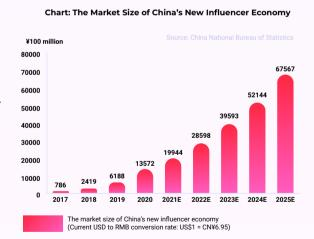
42 **Key Takeaways**



Introduction

China's influencer marketing industry is well ahead of the rest of the world. The advanced functionality and integration of social media, e-commerce and mobile payments has enabled the Chinese KOL and KOC economy to grow at a pace not seen anywhere else in the world. This growth has been accelerated by the Covid-19 pandemic and the consequent prevention measures that included closing physical stores, dining in, in-person events and sporadic district lockdowns. These measures have led to a significant increase in the amount of time Chinese consumers spend on the internet. In fact, the average Chinese consumer today spends over seven hours a day on the internet. About two-thirds of those seven hours is spent using social or content apps, as users increasingly seek information about the world around them through social media, influencers and friends to help make purchase decisions.

According to the National Bureau of Statistics, China's influencer economy grew from CN¥241.9 billion (US\$ 38.5 billion) in 2018 to CN¥1.3 trillion (US\$210 billion) in 2020. It is estimated that by the year 2025, the total market size of China's influencer economy will reach CN¥6.7 trillion (US\$1.035 trillion).

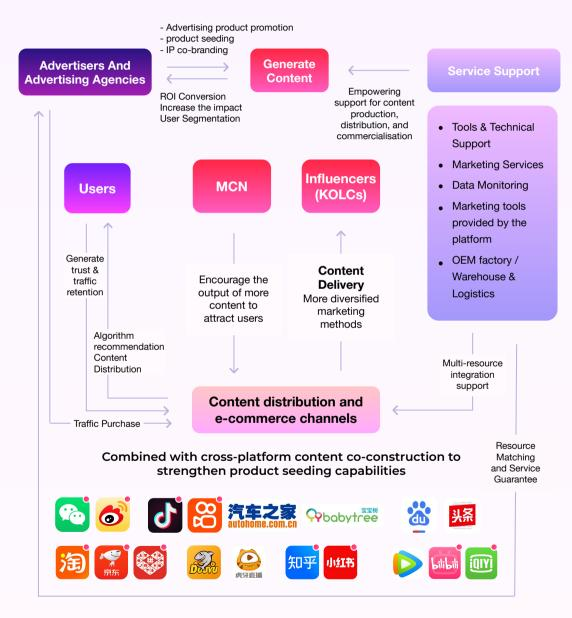


PJdaren's preliminary estimates suggest that from September 2021 to October 2022 there were more than 10.1 million KOLs and KOCs across China's social media ecosystem with a fan base of over 10,000 followers – a figure larger than anything seen elsewhere in the world. China's influencers published an average of 38.3 million posts on a daily basis.

1. McKinsey & Company [China consumer report 2021]

China Influencer Industry Ecosystem

A robust and dynamic ecosystem supporting brand growth, social commerce, creative content, IP development and innovation.



represents platforms with proprietary, in-house e-commerce ecosystems

PJDAREN INSIGHTS 5



ABOUT THE SURVEY


Respondent Demographics:

Brands & Agencies

In order to gain a deeper understanding of the influencer marekting landscape in China, we sought expertise from 103 Brands and Agencies, including local emerging brands, foreign organisations operating in China via cross-border commerce, mature enterprises, as well as local and foreing marketing agencies.











MOST REPRESENTED VERTICALS



Beauty & Skincare



Fragrance 9%



Food & Beverage 12%



Lifestyle



Fashion 7%



Personal Care 15%



Mom & baby 8%



Fitness & Wellness 8%

Brand investments in influencer (KOL and KOC) marketing continue to rise.

Despite challenging macroeconomic conditions and the constrictive effects of China's zero Covid policy, influencer marketing remains the core marketing investment for most brands in China. 58% of brands surveyed claimed to spend more on influencer marketing from October 2021 to September 2022 than they did during the same period the previous year.

INFLUENCER MARKETING INVESTMENTS

22%

CN¥500k - 1M (US\$70k - 140k) 43%

CN¥1.1M - 3M (US\$150k - 420k) 35%

CN¥3M+ (US\$420k+)

48% of brands reported that

the headcount of influencer marketing teams at their organisations grew. In addition,

24% of brands reported

having more than 5 dedicated team members for executing influencer marketing campaigns. Dedicated Influencer
Marketing Team (Headcount)

3-5 members

26%

6-9 members

34%

Over 9 members

18%

Measuring influencer marketing impact and recruiting new influencers are the top two priorities for brands in China

While the influencer economy continues to expand, brands in China still struggle to measure the overall impact of their influencer marketing investments. In addition, the surveyed brands indicated that it is becoming increasingly difficult to discover new KOIs and KOCs that match their brand DNA.

Most brands recognise the importance of measuring and reporting the long-term impact of their influencer marketing programmes, with 53% of respondents stating that measuring and reporting the impact of their Influencer marketing program as the most important aspect. Despite this, measurement is often complicated, with some brands reporting that they find it very challenging. Platforms may also obfuscate assessments, with each using a non-standard, non-universal metric to provide data.











Influencer recruitment

Measuring and reporting

57%

Seleced as primary or secondary priority

61%

Seleced as primary or secondary priority

Minimise brand risk & fraud

46%

Seleced as primary or secondary priority

More effective influencer marketing strategy

31%

Seleced as primary or secondary priority

MOST USEFUL PERFORMANCE METRIC

Engagement Rate

Seleced as most or second most useful

31%

Conversions

Seleced as most or second most useful

46%

Reach

Seleced as most or second most useful

28%

CPE (Cost Per Engagement)

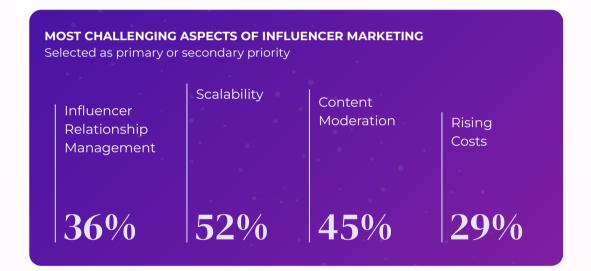
Seleced as most or second most useful

39%

Brands in China found that scaling their influencer marketing programme was their primary challenge. While brands leverage influencer marketing greatly, most brands indicated that lack of knowledge, processes or budget continues to hinder the scope and reach of their influencer marketing initiatives.

Additionally, 45% of brands responded that content

moderation as well as managing brand relationships with influencers are other major roadblocks they face. More specifically, most brands found content moderation to be resource consuming and most challenging when requesting content modifications from KOLs.



PLATFORMS AND TOOLS USAGE

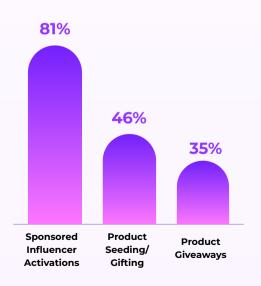
- 37% Of brands used 1-3 influencer marketing platfoms or tools.
- 69% outsourced the execution of their influencer marketing program (Fully or Partially).
- 47% of brands would like to receive more detailed report about the performnce of their influencer marketing campaigns.

Sponsored posts are the most popular and effective forms of KOL and KOC activations

Despite, limited budget being one of the major roadblocks for most brands, the most common form of influencer activations was sponsored posts. Brands also incorporated product seeding/ gifting to creators into their strategy. For most brands sponsored post was also the most effective Influencer marketing strategy during 2022, as it provided more flexibility and control over the quality and direction of the content generated by KOLs and KOCs.

MOST POPULAR INFLUENCER MARKETING ACTIVATION

Seleced as primary or secondary form of activation



MOST EFFECTIVE INFLUENCER MARKETING STRATEGIES



Sponsored Influencer Activations

54%



Product Seeding / Gifting

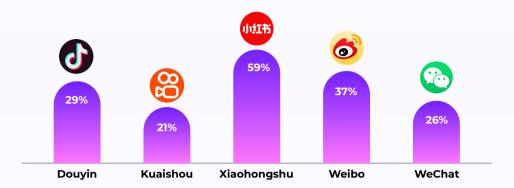




Product Giveaways

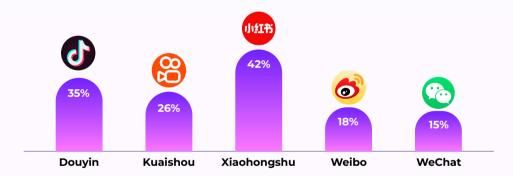


MOST EFFECTIVE PLATFORM FOR BRANDING PURPOSES VIA INFLUENCER MARKETING



When it comes to branding and awareness, Xiaohongshu delivers the best results. 59% of brands selected Xiaohongshu as the platforms on which they have seen greater impact in terms of brand building. Meanwhile, 37% of brands selected weibo as the second best platform for branding activities.

MOST EFFECTIVE PLATFORM FOR SOCIAL COMMERCE



In terms of social commerce, **Xiaohongshu** remains at the top of the list for most brands, in particular smaller, emerging brands with limited budgets. Xiaohongshu offers brands an unique blend of product discovery, post-purchase experience sharing and social shopping coupled with affordable influencers, this combination makes Xiaohongshu a premier source of traffic

to other e-commerce platforms and a must have for many brands.

With its rapidly evolving e-commerce ecosystem and enormous user's base, **Douyin** comes in second place. The increasing cost of Douyin campaigns has proven to be an entry barrier for many brands; however, its ROI remains feasible and appealing to more mature brands with the necessary budget.

PJDAREN INSIGHTS 12

How Do You Plan To Adjust Total Influencer Investments by Channel in 2023?

	Increase	Decrease	
Kiaohongshu	69%	31%	1
Douyin	63%	37 %	1
Kuaishou	52%	48%	1
Bilibili	47 %	53%	1
Tmall Live	39%	61%	1
Weibo	41%	59%	1
WeChat	46 %	54%	1
Zhihu	51%	49%	1


Xiaohongshu, Douyin and Kuaishou lead the way for potential new influencer campaigns by brands in 2023. As China's e-commerce continues to decentralise, brands are now more confident to explore less traditional platforms. On the other hand, mature platforms like Tmall Live, Weibo and WeChat are expected to face a challenging 2023. Suprisingly, 51% of the surveyed brands plan to increase their investment in Zhihu, making this a platform to watch closely in 2023.



Brands are relying on KOCs more than ever before. Attracted by their relatabilty, affordabilty and performance, most brands increased the proportion of influencer marketing programs featuring KOCs in 2022.

The Role of KOCs

How has your percentage of campaigns leveraging **KOCs (5k-50k followers)** and Micro KOLs (50k-200k followers) changed?

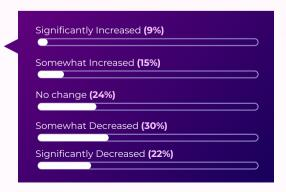


Significantly Increased (19%) Somewhat Increased (26%) No change (35%) Somewhat Decreased (11%) Significantly Decreased (9%)

0:

How has your percentage of campaigns leveraging mid-tier KOLs (200k-500k followers) changed?

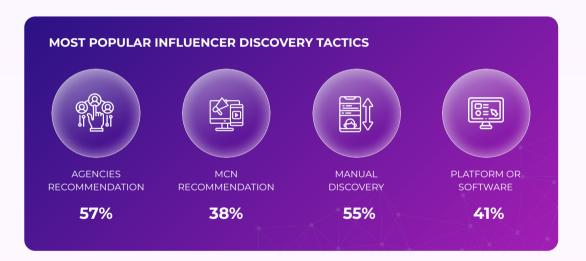
How has your percentage of campaigns leveraging top-tier KOLs (500k-1M followers) changed?





Brands rely on *Brand Affinity* and *Engagement Rates* to determine which influencers to work with.

While most brands leverage past collaborations with KOLs for new activations, **94%** of brands responded that they actively seek to work with new KOLs. When it comes to KOCs, 71% of surveyed brands responded that they **integrate new KOCs with each campaign.** When selecting influencers to work with, most brands indicated a heavy reliance on brand affinity and audience engagement rates to assess influencer compatibility.





AVERAGE COST FOR A SINGLE XIAOHONGSHU POST



→ CN¥125k (US\$17k) - CN¥380k (US\$53k) Over 1M Followers

500k - 1M Followers → CN¥60k (US\$8.5k) - CN¥190k (US\$26k)

300k - 500k Followers \rightarrow CN¥35k (US\$4.5k) - CN¥120k (US\$17k)

100k - 300k Followers → CN¥15k (US\$2k) - CN¥35k (US\$4.5k)

Under 100k Followers → CN¥3500 (US\$500) - CN¥15k (US\$2.5k)

Brands struggle to keep up with rising costs

Of the surveyed brands, 78% claimed to have paid for over eighty-five percent (85%) of their KOL and KOC collaborations in 2022. Fifty-two per-cent of brands paid higher fees for influencer activations this year than last. Additionally, 71% of brands reported that the majority of their influencer marketing budgets went towards paying KOL and platform fees.

BRANDS PAID FOR A SINGLE DOUYIN POST

Over 10M Followers → CN¥360k (US\$50k) - CN¥800k (US\$110k)

→ CN¥200k (US\$28k) - CN¥700k (US\$97k) 5M - 10M Followers

1M - 5M Followers → CN¥140k (US\$20k) - CN¥650k (US\$90k)

500k - 1M Followers → CN¥100k (US\$13.5k) - CN¥450k (US\$62.5k)

100k - 500k Followers → CN¥25k (US\$3.5k) - CN¥280k (US\$39k)

CN¥4500 (US\$625) - CN¥20k (US\$2.7k) **Under 100k Followers**





Agencies play a central role in China's influencer marketing industry. KOL and KOC marketing trends for agencies are complementary to trends among brands, who comprise the majority of these agencies' clients. However, there are distinctive aspects on the perspectives and priorities of agencies towards influencer marketing in China.

Agencies mostly serve brand clients

91%

of agencies serve a clientele of which >75% are brands

64%

have 0 creator (celebrity) clients 8%

have < 25% creator (celebrity) clients

Number of verticals represented

82% represent 4

of agencies verticals or more

of agencies receive >25% of total revenue from influencer marketing



Other Key Challenges



When evaluating agency perceptions towards working with KOLs and KOCs, 58% of agencies found managing relation with KOLs to be somewhat or very challenging, whereas 63% of agencies considered "time spent" to be a major drawback when implementing influencer marketing campaigns with KOCs.

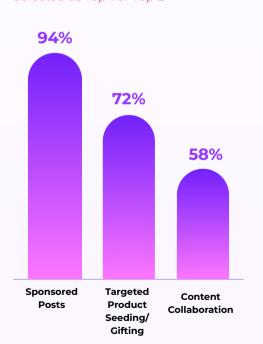
As was the case for brands,

Sponsored posts were the most common and effective form of influencer activations for agencies.

Targeted product seeding/gifting ranked as the second-most common form of influencer outreach whereas product giveaways through brand-owned media ranked as the second-most effective strategy for agencies. Only 58% of brands considered affiliate collaborations to be an effective activation strategy.

MOST POPULAR INFLUENCER MARKETING ACTIVATIONS

Selected as Top 1 or Top 2



MOST EFFECTIVE INFLUENCER MARKETING STRATEGIES

Selected as Top 1 or Top 2



49% of agencies considered incorporating UGC on brand-owned media as an effective strategy.

For agencies,

Aesthetic Aligment is the core criteria when identifying KOLs and KOCs to partner with.

Unlike brands, most agencies guide their influencer discovery process primarily by the aesthetic aligment between the influencers and the brand. Futhermore, agencies also tend to prioritise influencers with greater audience engagement rates.



HOW HAS THE PERCENTAGE OF INFLUENCER CAMPAIGNS LEVERAGING KOCS CHANGED?

Significantly increased (36%)

Slightly increased (55%)

Remained constant (9%)

HOW HAS THE PERCENTAGE OF AGENCY CAMPAIGNS LEVERAGING MEGA KOLS (1M+) CHANGED?

Significantly increased (12%)

Remained constant (27%)

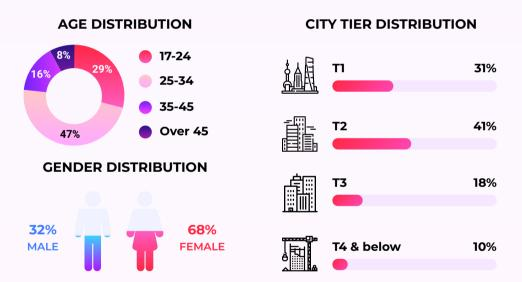
Slightly decreased (33%)

Significantly decreased (28%)

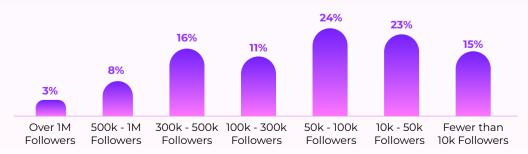
ABOUT THE SURVEY

Influencer Demographics: The view of KOLs and KOCs towards the state of their industry is fundamental for any attempt to understand where the influencer industry stand at present and where it will go in the near future. With influencer posts outperforming traditional and even digital advertising, we surveyed 951 KOLs and KOCs from our network and compiled the following findings.

DATA

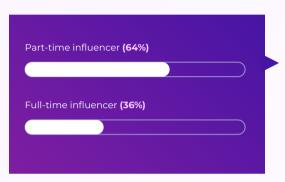


RESPONDENTS FOLLOWERS COUNT (MAIN ACCOUNT):



The majority of influencers worked independently





Most influencers pursued content creation on a part-time basis

MOST POPULAR VERTICALS



Skincare & Cosmetics 27%



Fitness & Wellness 16%



Travelling -Glamping 10%



Makeup 20%



Mom & Baby 11%



Pets 14%



Fashion 25%



Daily Necessities 9%



Others 19%



Lifestyle 22%



Food & Beverage 16%

The vast majority of influencers regularly create content on Xiaohongshu

Despite the recent regulations and strict content surveillance implemented by Xiaohongshu over the last couple of years, it has remained the main destination for most influencers. However, over half of those KOLs and KOCs regularly posting in Xiaohongshu indicated that they also share/create content in Douvin and Weibo.



Primary Platform for KOLs and KOCs

67%

of influencers selected Xiaohongshu as their primary platform

43%

used Xiaohongshu more frequently than the previous year 22%

of influencers selected Douyin as their primary platform

56%

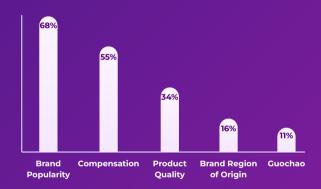
used Douyin more frequently than the previous year While Xiaohongshu stood as the most popular platform amongst influencers, **Douyin**, **Kuaishou** and **BiliBili** were selected as the most profitable platforms, with **32%**, **21%** and **18%** of influencers selecting them as most lucrative, respectively.

Brand Popularity Determines Whether Influencers Will Work With Brands – But Compensation is Also a Key Driver

When deciding which brands to work with, influencers prioritise both brand popularity and compensation. However, another important determining factor of whether an influencer will work with a brand is the popularity of the brand, either in China or abroad. For most influencers, the popularity of a brand is defined by the

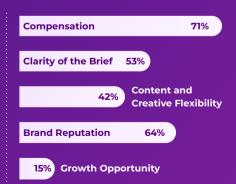
number of posts the brand accumulated across major social platforms along with the sentiment and number of reviews a brand has in its flagship store(s). Posting about a brand on their social media profiles not only reflects on the brand itself, but also on the influencer's stature and personal style.

Most important factors when considering whether to work with a brand



Biggest Contributors to Satisfaction When Working with a Brand

Top Reasons KOLs and KOCs Stop Collaborating with a Brand



Poor or no compensation from the brand

96%

71%

Brand has been in the middle of a recent scandal

The reputation of the product is poor

56%

INFLUENCER COMPENSATION

While receiving a fair compensation for their content is very important for most influencers, a proportion of our respondents indicated willingness to post unpaid content under certain circumstances. The most common reasons given for posting unpaid content included brand authority and product price.

BRAND AUTHORITY
INSPIRES KOLs & KOCs
TO POST UNPAID
(ORGANIC) CONTENT

57%

posted organic content about well-known brands, specially luxury brands. 16%

posted organic content about "expensive" products

SPONSORED POSTS

41%

of influencers reported that paid content accounts for > 25% of their total output 33%

of influencers reported that paid content accounts for > 50% of their total output

GREATEST AMOUNT OF COMPENSATION FOR A SINGLE POST UNDER CN¥3k (US\$415) 24% CN¥3k (US\$415) - CN¥15k (US\$2k) 51% CN¥15k (US\$2k) - CN¥60k (US\$8.3k) 22% CN¥60k (US\$8.3k) - CN¥300k (US\$42k) 2% CN¥300k (US\$42k) - CN¥700k (US\$100k) 1%



Weak economic growth and lockdowns in 2022 has shifted most consumer activity online



Growth of advertising spending relative to the service sector is expected to **slow down from 19.1% in 2021 to 3.2% in 2022** due to the impact of the zero-Covid policy, frequent lockdowns and other restrictions, which have severely impacted economic rehabilitation.



Chinese consumers are making more mature and rational consumption choices, most clearly seen in their increasing demand for product quality. Consumers tend to make purchase decisions after a thorough review of product evaluations on social media, carefully assessing the experience and value that the product or service provides, as well as how the product will improve their quality of life. Consumers no longer gain product information through e-commerce pages, instead seeking live-streams, videos and overviews from influencers. Unlike traditional e-commerce, social commerce is centred about professional, interesting and authentic content, transforming passive browsing into active consumption.



The epidemic has accelerated consumers' shifting from offline consumption and entertainment to online, but their attention is more dispersed.

Consumption perceptions and expectations have become more restrained, with consumers being more likely to seek out content out of their own interests, while having higher expectations towards the quality of content. Furthermore, social commerce is growing rapidly, leading to a new trend of decentralisation among China's e-commerce platforms. This year's Double Eleven shopping festival serves as a prime example of this, with social commerce platforms showing an 146.1% increase over last year, accounting for CN¥181 billion of the total GMV for Double Eleven 2022, compared to CN¥73.76 billion for the same period in 2021. This demonstrates the importance and efficacy of social commerce and KOC marketing.

— MARKET OBSERVATION 1 —

2022 brought about a new wave of influencers, with brands shifting their focus towards **KOCs**, **Micro and Mid-tier KOLs**.

Observing industry trends, we can see brand investments in China that influencer marketing tend to be more refined and efficient than before, with primarily concerned with brands maximising the efficacy of influencer communications and accurately measuring the impact of influencer marketing campaigns. Furthermore, in an effort to de-risk and optimise their influencer marketing investments. brands and agencies are shifting their focus away from celebrities and top-tier KOLs to authentic, high quality mid-tier KOLs and KOCs. In response to this trend, platforms are strengthening their content management capabilities and providing more resources emerging KOLs and KOCs in a move to meet the increasing demand for high quality and diverse content.





— MARKET OBSERVATION 2 —

Influencer Marketing: Driving Trust, Loyalty and Conversion for Brands



KOL and KOC marketing function as a crucial link for brand activations, driving impact on both exposure and conversion.

On the exposure side, KOL and KOC marketing help to generate brand awareness and brand authority, while also driving traffic and conversions, boosting sales volume.

— MARKET OBSERVATION 3 —

From the consumers point of view, influencer marketing functions as a medium for sparking interest and building trust

Communication Roles:

Forming perceptions - Deepening connections - Expanding understanding - Driving interest - Fostering loyalty - Generating social engagement - Comparing prices and selecting the most reasonable - Building trust

The Importance of Influencer Marketing in the Eight Communication Types by Key Categories



Note: This is an indexed ranking of the importance of various media roles of consumers who learn about information through KOLs/KOCs/Celebrities/Expert recommendations

PJDAREN INSIGHTS 32

— MARKET OBSERVATION 4 —

Different industries have their respective preferences and goals when developing influencer marketing campaigns

Industry	Primary Marketing Goals	Common Activations
Automobile, Luxury, Parenting	Strengthening brand Image on consumer's top-of-mind	New products launch
Beauty & Personal care, , F&B, 3C, Home Appliances	Build trust, drive awareness, increase SOV, generate sales conversion	Regular content seeding, new products launch, sales events, offline events promotion
Games, apps, finance	Generate conversion	Product promotion

— MARKET OBSERVATION 5 —

Different influencer tiers serve different functions

Mega and top-tier KOLs are more suitable for enhancing exposure, top- and mid-tier KOLs are more suitable for short-term sales conversion, while micro KOLs and KOCs are ideal for building cross-platfom awareness, tapping into new consumer groups ("breaking the circle") and building sustainable brand growth.



--- MARKET OBSERVATION 6 ---

Each Influencer Tier is More Effiicient at a Different Range of Functions Across Different Platforms...

Successful brand campaigns everaging the effectiveness of different influencer tiers in terms of branding, market development and conversion, all of which are critical in order to achieve a given campaign goal.


^{*}The size of the circle only represents the ranking of the engagement/conversion efficiency of the platform, and does not represent a specific value



Influencer Efficiency by Function & Platform



MARKET PENETRATION (SOV)



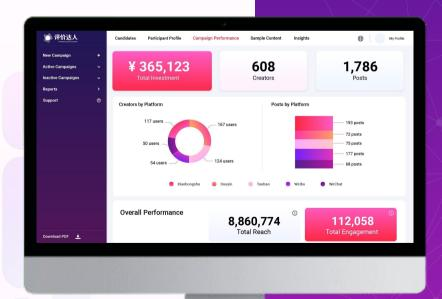
CONVERSION

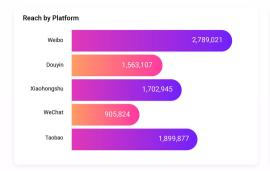
T1 Mega KOL	•	•		
T2 Top KOL				
T3 Middle KOL				
T4 Micro KOL				•
T5 KOC	•	•	•	
	6 Weibo	MIR Xiaohongshu	Douyin	WeChat

Implement a systematic influencer evaluation approach

Every year, global brands spend hundreds of millions on word-of-mouth marketing and content seeding campaigns. Similarly, mid-size and emerging brands also utilise influencer strategies to connect with target consumers, investing tens of millions on average.

According to the "2022 China Marketing & Media Review" by TOTEM Media, 75% of advertisers planned to increase or maintain their influencer marketing investments in 2022. However, for most brands, it remains a challenge to accurately assess the value that their influencer marketing investments add to their overall brand and business growth.

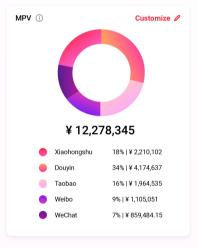






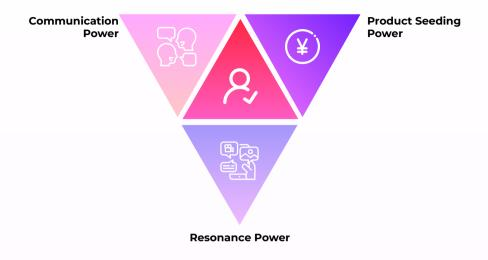
To help brands address the current challenges related to recruiting, selecting, and measuring the performance of KOLs and KOCs, PJdaren has been committed to developing a set of instructive metrics and tools to evaluate the overall impact of influencer marketing investments and to optimise the influencer selection process.

Our approach revolves around a multi-dimensional social ROI attribution framework for KOL and KOC selection. To help brands visualise campaign and brand performance, our platform focuses on providing a holistic understanding of any given influencer marketing program at both the micro and macro levels. It identifies the best-performing angles, influencer subgroups and levels, among other things. Additionally, it measures the value derived from influencer campaigns through the lens of paid social media costs.



Media Performance ValueTM (MPV®) is PJdaren's proprietary metric that represents the monetary value of the performance of Word-of-Mouth (WOM) campaigns based on native advertising cost per social platform. MPV® eliminates biases towards social accounts with larger followings and focuses on the popularity and resonance of every social media post. This universal metric is aligned with the standard algorithms employed by social media in China which are designed to drive greater exposure (user traffic) to content that scores greater engagements. By taking into account the hierarchy of social media interactions, MPV® empowers brands to evaluate the returns on all influencer marketing investments with transparency.

The optimal influencer matrix takes into account the communication, resonance and seeding power of each subject



The Matrix of Influencer Evaluations

Resonance Indicators

% reach (reads/views)

Business Indicators

• % of hot posts

/followers

Communication Indicators Reads/views Engagements: shares, comments and likes **Follower Indicators** • Follower Volume / follower Growth Rate Follower Demographics Follower Activity Follower Affinity **Content Indicators** • Brand collaboration outreach Number of posts • User sentiment, comment Collaboration performance (exposure, engagements and keywords (positive or negative) Most liked comments, relevance of comments

seeding)

Content Segmentation

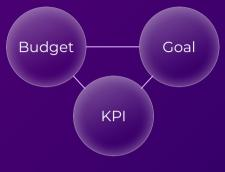
=

Optimal Output

As the social media ecosystem becomes more fragmented and consumer attention more dispersed, content segmentation is becoming a must for brands.

To maximise the performance of influencer marketing, content created by KOLs and KOCs needs to be vertically segmented. Through content segmentation, brands can optimise their influencer pool and increase resonance among targeted consumer groups.

Influencer Pre-investment Planning





Content Segmentation
Strategy

An Example of Content Segmentation in the Beauty and Skincare Sector:

By skin type

- Drv skin
- Oily skin
- Combination skin
- Sensitive skin

...

By ingredient

- Salicylic acid
- Niacinamide
- Astaxanthin
- Hexapeptide
- Arbutin

•••

By scenario

- Work
- School
- Dating
- Travelling
- Meeting with parents
- ...

By style

- Chinese makeup style
- Western makeup style
- Japanese makeup style
- Cover makeup
- "Rich girl style"
- ...

By content type

- Beginner tutorials
- New produt unboxings
- Multiple product collections
- Multiple product usage
- Product recommendations

Different platforms have distinctive focuses, user characteristics, content format and commercialisation support. Therefore. comprehensive consideration is needed when defining influencer marketing goals and building an influencer pool.



XIAOHONGSHU — The meeting spot for urban females

User Volume: 200 million+ MAU

User characteristics: • Significant "her" attributes

- Young users account for a significant proportion
- Most users are located in upper-tier cities

Kev Industries:

Beauty, Fashion, Lifestyle, Parenting, Personal Care

WHAT'S NEW

Launched the Dandelion Platform (a business service platform for high-quality creators), released the Community Business Convention to guide merchants through regulating transactions and marketing.



DOUYIN — The centre stage for all people

User Volume: 700 million+ MAU

User characteristics: • More male users

- Younger users
- More users in lower-tier cities

Kev Industries:

Gaming, F&B, Sports, Fashion

WHAT'S NEW

Jointly launched "Middle Video Partner Program" with Watermelon Video and Today's Headline; "Douyin and Sohu reached cooperation on second creation copyright"



KUAISHOU — The hinterland of the "he economy"

User Volume: 500 million+ MAU

User characteristics: • More male users

- Younger users
- Most users in lower tier cities

Kev Industries:

F&B, Daily Necesities

WHAT'S NEW

Kuaishou's influencer marketing platform launched the Star Ocean Plan, giving bonus traffic to select creators and agencies



BILIBILI — The long-form video community for young people

User Volume: 200 million+ MAU

User characteristics: • More male users

- The highest percentage of young users
- Most users in upper tier cities

Key Insustries:

3C, Lifestyle, Gaming & Anime.

WHAT'S NEW

Launched one-stop advertising management platform Sanlian Promotion; launched a new content creator support project



WECHAT VIDEO CHANNELS — The video arm of the super app

User Volume: 400 million+ DAU

User characteristics: • More male users

More users in lower tier cities

Key Industries:

Automobiles, Education

WHAT'S NEW

Launched the "Creators Incentive Programme" to boost traffic to original content



WEIBO — The national social platform

User Volume: 500 million+ MAU

User characteristics: • More female users

Younger users

Most users in upper tier cities

Key Industries:

Beauty, F&B and Daily Necesities

WHAT'S NEW

Recently launched the "Gradually to the Future" programme to motivate business partners and improve Weibo's overall ecosystem



ZHIHU — The largest Q&A platform

User Volume: 80 million+ MAU

User characteristics: • More male users

• More mature users

Industry characteristics:

Professional services, Parenting, 3C.

WHAT'S NEW

Launched the "Product Recommendation" component to help draw traffic to Jingdong e-commerce; launched "Zhihu Livestream" to build a livestream platform featuring knowledge and Q&A

A QUICK GUIDE

to Successful Brand Marketing Influencer Strategies

PRODUCT

Exposure and Awareness

Key Target Low CPM & CPE

EFFECT

Activation and Seeding

Key Target

SEM & SEO - Long-term search ranking optimisation.

SALES

Sales Conversion

Key Target
Net GMV

Recommended KOL and KOC Combination:



TOP- & MID-TIER KOLs — 10% ~ 20%

Focus on maximising reach and establishing brand authority



MICRO KOLs — 15% ~ 25%

Focus on product awareness and USP dissemination.



KOCs — 75% ~ 55%

Focus on authentic word-of-mouth, market penetration, enheasing consumers' interest and purchase intent.

Recommended KOL and KOC Combination:



MID-TIER & MICRO KOLs — 30% ~ 50%

Focus on targeting different segments of the addressable market.



KOCs — 50% ~ 70%

Focus on deepening seeding on sub-segments of target consumers while ensuring sustainable ROI.

Recommended KOL and KOC Combination:



TOP-TIER KOLs — 10% ~ 25%

Focus on building momentum during warm-up periods, drive traffic to e-commerce for pre-payment and boosting search ranking.



MID-TIER KOLs — 40% ~ 60%

Focus on spreading promotion information across sub-segments of your target consumer's group.



KOCs —— 15% ~ 30%

Focus amplifying promotion information + product USP while securing relatability and authenticity.



Explosive Push

Cooperate with livestreamers to promote products on e-commerce.

Key Takeaways

China's social media landscape has undergone significant changes in recent years, and influencers have adapted accordingly. Many influencers now primarily use Xiaohongshu and Douyin for sharing content and collaborating with brands. In 2023, it is expected that the influencer economy in China will be largely concentrated on these two platforms.

Δς Douvin's ecommerce ecosystem matures and consumers become more accustomed to making purchases on the platform, Douyin is expected to become an increasingly important channel for brands. However, the rising cost of activating campaigns on the platform prevent smaller brands from participating in its ecosystem. In 2023, it is likely that well-established, financially robust brands will allocate more resources to Douvin.

In order to counteract the effects the current economic downturn, marketers in China will need to make the most of potentially limited influencer marketing budgets. This will require the implementation of more systematic evaluation approaches and the use of more comprehensive metrics to measure influencer marketing performance and inform future investment decisions. By adopting these strategies, marketers in China can continue to make effective use of influencer marketing despite financial constraints.

Brands will continue to use KOCs. Micro and Mid-tier KOLs in their influencer marketing campaigns. This will allow for the creation of hyper-targeted content and more effective use of marketing budgets. By leveraging the expertise and influence of these individuals, brands can develop more concrete influencer marketing strategies that maximise their impact.

Influencers' pay rates are on the rise, as marketers gain a better understanding of how to forecast the cost and measure the effectiveness of influencer marketing campaigns. This increased knowledge is expected to lead to the standardisation of pay rates by level and vertical, allowing for more consistent and fair compensation for influencers.

China's influencer economy is expanding rapidly and gaining momentum, evolving into a dynamic ecosystem centred on influencer marketing. This form of marketing is a crucial tool for generating consumer interest, trust, and loyalty in brands, as well as promoting brand exposure and sales. Despite economic growth and the ongoing COVID-19 pandemic, the development of the influencer market has not been slowed, and brands continue to invest more financial and human resources into influencer marketing.

Key Takeaways

Chinese consumers are becoming increasingly sophisticated in their consumption habits, paying closer attention to product quality and brand image. They are accustomed to using social media platforms to search for product introductions and evaluations from influencers to help them make more informed purchasing decisions. Additionally, consumers have higher demands for the professionalism. entertainment value, and authenticity of influencers and their content. As a result, the use of influencer marketing and social e-commerce on social media platforms is essential for the success of brands in China.

Xiaohonashu is known for its authentic user-generated content, which provides brands with valuable insights into the market. Many influencers have chosen to use Xiaohongshu as their primary platform, making it a rich source of high-quality influencer resources for influencer marketing campaigns. Due to its strong promotion capabilities, Xiaohongshu is often selected as the most effective platform for these campaigns, and it is an integral part of brands' social e-commerce strategies.

In recent years, many brands and marketing agencies have shifted their focus to small and medium-sized content creators, increasing their investment in KOCs and micro KOLs and reducing their investment in mega and top KOLs. Additionally, brands and

agencies are also increasing their demand for KOCs, incorporating new candidates in each campaign. Platforms are responding to this trend by providing more resources to support emerging KOLs and KOCs. This shift towards smaller influencers reflects the growing recognition of their value and influence.

The majority of influencers <u>independent</u> operate accounts and create content on a part-time basis. This makes it difficult for brands and agencies to effectively communicate with these influencers, raise requests, review and content. modify and maintain relationships. facilitate To smooth cooperation between brands influencers, it may be beneficial for a third party to act as a mediator. This can help to streamline the process and make it easier for brands and influencers to work together.

Choosing the right influencer candidates and evaluating their performance are two kev considerations for brands when planning and executing influencer marketing campaigns. The attribution model of PJdaren can help brands to select influencers in a scientific way and evaluate the results of their campaigns, providing detailed reports on each activation. This can help brands to make more informed and ensure their decisions that influencer marketing efforts successful



We Know China.

The Largest KOL + KOC Network in China for Any Industry

Providing your brand the tools & services to establish brand authority, build trust and drive sales

PJdaren is a data and influencer platform that believes in the evolution of the marketplace through technology, creative content and inspirational campaigns.

In a time when digital has transformed the pace, expectations and capabilities of the market, we develop tailored solutions to empower global brands, helping them to increase their market penetration and eliminate redundancies in the process.



More than 1,000 brands in 100+ countries use PJdaren's end-to-end solutions every day.

Here's how we do it:

) Unique Voices:


An influencer community with over 4 million KOLs and KOCs in every consumer industry to help brands get their message across to the consumers that matter most.

> Real-Time Brand Performance Data:

Our platforms provide brand and campaign performance data capable of detecting microscopic changes in market trends, enabling you and your team to make the right decisions to maximise the success of your campaigns.

Valuable Industry Insights:

From market research to campaign data, our platforms and specialists deliver fresh insights to inform your campaign and product launch strategies, analyse market sentiment towards your brand and products, and optimise your marketing output to improve decision-making and increase ROI.



Contact Us

If you have any questions about this study or influencer solutions at PJdaren, please reach out to us.

Emma Zhang

Business Development Director ezhang@pjdaren.com

Vela Song

Head of Operations vsong@pjdaren.com

Ray Veras

Managing Director rveras@pjdaren.com

CONTRIBUTORS

JUNSHENG WONG
GLORIA ZHONG
NADYA ANNJEANETTE
MOLLY ZHOU
ANNIE GAO
ELVA LUO

